5 Simplex


Multi-Application Peripherals and Accessories

ULC Listed; CSA Certified


Horns and Speakers 12901 Series

FEATURES:

- AC or DC Operation
- Standard Finish: Red or Beige
- Low Operating Current
- · High Output Level
- In/Out Wiring Terminals
- Standard 4" (10.16 cm) Outlet Box Mounting
- Surface or Semi-Flush Mounting (Options are available for flush mounting)
- · Modular Design



SURFACE HORN



SEMI-FLUSH HORN

DESCRIPTION:

These horns provide a loud penetrating sound that is easily heard over most ambient noise levels.

Mounting is available for surface or semi-flush applications. Options are available for flush mounting. Refer to pages 2 and 3 for detailed information.

HOUSING DIMENSIONS:

Surface 4 ½" Squar	e, %" Deep
(114n	nm, 16mm)
Semi-Flush 5 5/16" Squar	e, %" Deep
(135n	nm, 16mm)
Depth into Box (all) 1 ½ " ma	ax. (37mm)

SELECTION CHART

MODEL	VOLTAGE	COLOUR	MOUNTING	OUTPUT*	
12901-9501	24VAC	Beige	Surface	87 dB, @ 10 ft.	
12901-9502	24VAC	Beige	Semi-Flush	87 dB, @ 10 ft.	
12901-9503	120VAC	Beige	Surface	87 dB, @ 10 ft.	
12901-9504	120VAC	Beige	Semi-Flush	87 dB, @ 10 ft.	
12901-9505	12VAC	Red	Surface	87 dB, @ 10 ft.	
12901-9506	12VAC	Red	Semi-Flush	87 dB, @ 10 ft.	
12901-9507	6VAC	Red	Surface	87 dB, @ 10 ft.	
12901-9508	6VAC	Red	Semi-Flush	87 dB, @ 10 ft.	
12901-9509	4.5VAC	Red	Surface	87 dB, @ 10 ft.	
12901-9510	4.5VAC	Red	Semi-Flush	87 dB, @ 10 ft.	
12901-9801	24VDC	Red	Surface	87 dB, @ 10 ft.	
12901-9802	24VDC	Red	Semi-Flush	87 dB, @ 10 ft.	

^{*} Minimum dB calculated from integrated sound power measurements at UL per UL standard 464. Typical dB measurements with conventional sound level meters will be higher in actual installations.

MODULAR HORN ACCESSORIES

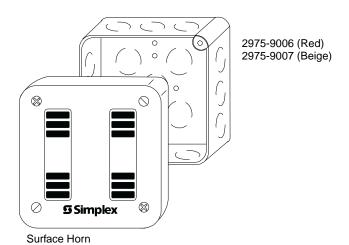
MOUNTING STYLE	COLOUR	PLATE	SURFACE BOX	FLUSH WALL BOX
Interior Surface	Red	None	2975-9006	None
Interior Surface	Beige	None	2975-9007	None
Interior Semi-Flush	Red	None	None	4" Square* (102 mm)
Interior Semi-Flush	Beige	None	None	4" Square* (102 mm)
Interior Flush	Red	2905-9901	None	2975-9173
Interior Flush	Beige	2905-9902	None	2975-9173

ACCESSORY SPECIFICATIONS

MODEL	COLOUD	DESCRIPTION	DIMENSIONS		
NUMBER	COLOUR	DESCRIPTION		w	D
2975-9006	Red	4" Interior Type Kneekeut Poy for Surface Mounting	4" (102 mm)	4" (102 mm)	1 1/2" (38 mm)
2975-9007	Beige	4" Interior Type Knockout Box for Surface Mounting			
2975-9173	Galvanised	Wall Box for Flush Mounting	4 3/8" (111 mm)	4 3/8" (111 mm)	3 9/16" (90 mm)
2905-9901	Red	Orilla for Floris Mounting	6"	6"	3/16"
2905-9902	Beige	Grille for Flush Mounting	(152 mm)	(152 mm)	(4.8 mm)

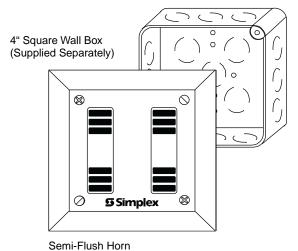
MOUNTING CONFIGURATIONS

SURFACE MOUNTED HORN



This assembly method requires the surface horn plus the surface outlet box. Four number 10 wood screws for mounting the box are provided.

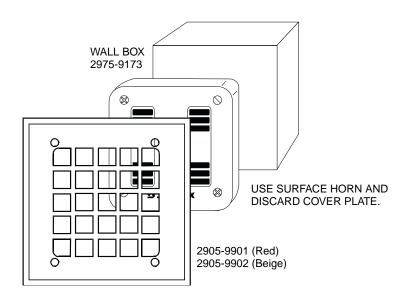
SEMI-FLUSH MOUNTED HORN



Semi-Flush Hom

Two 8-32 X 1 1/2" (38mm) slotted screws are provided for attaching the semi-flush horn to any 4" (102mm) square outlet box.

FLUSH HORN ASSEMBLY



The surface horn and the 2905-9901 or -9902 plate provide true flush mounting. The 2975-9173 box accommodates the surface horn (less cover) and may be plastered in the wall. Each box has 1/2" and 3/4" knockouts. The grille is attached to the surface horn and serves as a support and cover, extending 1/8" beyond the wall surface.

