# **5** Simplex

**4IOO ⊕** Fire Control Panels

UL, ULC, CSFM Listed; FM Approved; MEA (NYC) Acceptance\*

Panel Mounted LED/Switch and LED Modules, LED/Switch Controllers, and Panel Mounted Printer

#### **Features**

Panel mounted annunciation modules for use with 4100ES/4100U Fire Alarm Control Panels, Remote Annunciators, and Network Display Units (NDU):

- Modules mount on front of panel bay providing convenient access and high visibility
- Panel monitors switches for user input and controls LED indicators to annunciate function status
- Compact 64 LED/64 switch controller modules mount on back of LED/switch modules

#### **LED/Switch Modules:**

- Raised momentary switches provide tactile feedback
- Alternate action operation provides on/off functions
- High intensity LEDs provide clear status annunciation
- Slide-in labels provide custom on-site labeling (label kit is ordered separately)

#### 8 LED, 8 Switch Modules:

- One status LED per switch
- Available as all red LEDs or all yellow LEDs

#### 16 LED, 8 Switch Modules:

- Two status LEDs per switch
- Available with two LEDs per switch as: red/yellow, yellow/yellow, red/green, or green/yellow

#### 16 LED. 16 Switch Modules:

- One status LED per switch in 2" (51 mm) module
- Available as all red LEDs, or 8 red and 8 yellow
- Two configurations are available, one with pluggable LEDs, refer to illustrations on page 2 and product selection details on page 4

#### 24 LED, 24 Switch Modules:

 Double slot module with one red status LED per switch

### **HOA (Hand-Off-Auto) Switch Modules:**

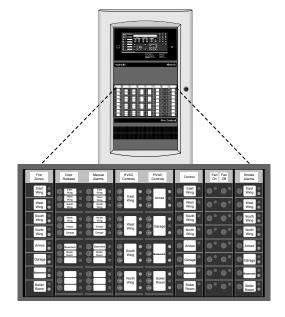
- Eight controls in a double slot module, each control has three switches for status selection and one LED per switch position
- Switch selection is On/Hand, Off, and Auto

#### **Available with three HOA Module LED Options:**

- On/Hand (green LED), Off (red LED) and Auto (green LED)
- On/Hand (green LED), Off (red LED) and Auto (white LED) to comply with International Building Code (IBC) requirements
- On/Hand (green LED), Off (yellow LED) and Auto (green LED) for applications requiring no red LEDs
- Available with or without switch buttons labels (On, Off, Auto)

#### LED Modules with 8 or 16 pluggable LEDs:

- 8 LED Module has red LEDs, 16 LED module has 8 red with 8 yellow
- Red, yellow, green, or blue LEDs are available in packages of eight (8) to change color on-site per application requirement (ordered separately)



4100ES 2-Bay Fire Alarm Control Panel with Sample of Available LED/Switch Modules

# Features (Continued)

#### 24 Point I/O Module for external connections:

- Each point is selectable as either a switch input (momentary or maintained) or lamp/relay driver output
- Multiple switch monitoring modes are available

# Panel mounted printer (see pages 6 and 7 for details):

• Records system events and provides 20 visible lines

#### Listed to:

- UL Std. 864, Fire Detection and Control (UOJZ), and Smoke Control Service (UUKL)
- UL Std. 2017, Process Management Equipment (QVAX)
- UL Std. 1076, Proprietary Alarm Units-Burglar (APOU)
- UL Std. 1730, Smoke Detector Monitor (UULH)
- ULC Std. S527-99

#### Description

Annunciation Options. 4100ES/4100U fire alarm panels support a variety of switch input and LED status indicators to complement the information and controls available at the operator interface. These modules provide a convenient interface efficiently packaged onto the front panel space of the cabinet bay. Additionally, the panel mounted printer can conveniently record system status without requiring a separately located printer.

Refer to additional listing details on page 4. This product has been approved by the California State Fire Marshal (CSFM) pursuant to Section 13144.1 of the California Health and Safety Code. See CSFM Listing 7165-0026:251 for allowable values and/or conditions concerning material presented in this document. It is subject to re-examination, revision, and possible cancellation. Additional listings may be applicable; contact your local Simplex\* product supplier for the latest status. Listings and approvals under Simplex Time Recorder Co. are the property of Tyco Fire Protection Products.

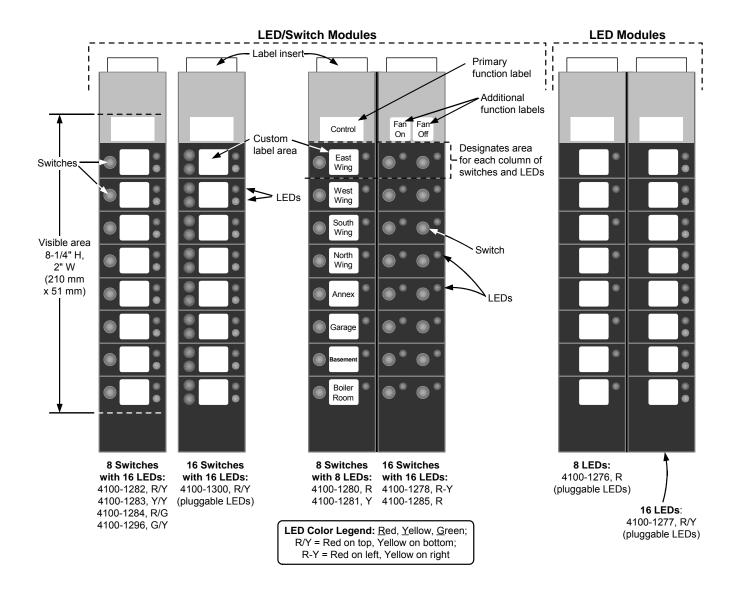
# **Description** (Continued)

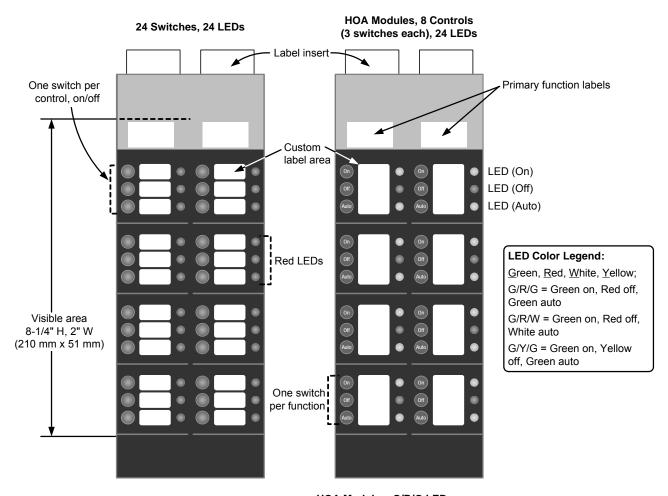
**Easy Interface.** Switches are alternate action ON/OFF (depending on programming selection) using a tactile feel, raised rubber button. High efficiency LEDs provide clear status annunciation readily visible through the glass door.

**Selectable Functions.** Switch functions, LED status indications, and printer output is selected when the control panel CPU is customized for site specific requirements. Slide-in labels are locally printed to indicate the exact function of the LEDs and switches.

**The 24 Point I/O Module** is selectable for input switch type and supervision type. Outputs are selectable for steady on or pulsing to drive remotely connected relays, incandescent lamps, or LEDs.

# **LED/Switch Module Detail Reference**





4100-1287

# HOA Modules, G/R/G LEDs:

4100-1286, with labeled switches as shown 4100-1295, with unlabeled switches (not shown)

# HOA Modules for IBC Applications, G/R/W LEDs:

4100-1275, with labeled switches as shown 4100-1299, with unlabeled switches (not shown)

#### **HOA Modules, G/Y/G LEDs:**

4100-1302, with labeled switches as shown 4100-1301, with unlabeled switches (not shown)

# **LED/Switch Module Product Selection** (panel mounted switches are momentary pushbutton)

# LED/Switch Modules, General Purpose (LED/switch controller and label kit is ordered separately)

Model	LEDs per Switch	LED Color(s)	Custom Label Area	LED Quantity	Switch Quantity
4100-1280	One	Red Per module and per switch		8	8
4100-1281	One	Yellow	Per module and per switch	0	0
4100-1282	Two	Red on top, Yellow on bottom			
4100-1283	Two	Yellow on top and bottom	Dar module and nor quitab	16	8
4100-1284	Two	Red on top, Green on bottom	Per module and per switch	10	0
4100-1296	Two	Green on top, Yellow on bottom	bottom		
4100-1285	One	Red	One per column of 8		
4100-1278	One	8 Red on left, 8 Yellow on right	LED/switch pairs (see illustration on page 2)	16	16
4100-1300*	One	With pluggable LEDs; shipped Red on top, Yellow on bottom	Per module and per LED/switch pair		
4100-1287	One	Red	Per module and per switch	24	24

<sup>\*</sup> UL, ULC, and CSFM listed only.

# LED Only Modules and LED Kits (LED/switch controller and label kit is ordered separately)

Model	Descript	Description			
4100-1276	Eight (8) LED Module with Red LEDs; custom label area per module and per LED		LEDs are pluggable; coloct LED kits as required to		
4100-1277	Sixteen (16) LED Module; Red LED on top and Yellow LED on bottom at each position; custom label area per module and per LED pair		LEDs are pluggable; select LED kits as required to change LED color		
4100-9843	Yellow				
4100-9844	Green	Kits of 8 LEDs; order as required for modules with papel compatible with LED Modu			
4100-9845	Red	<ul> <li>application requirement; compatible with LED Modules 4100-1276, 4100-1277, and 4100-1300</li> <li>(Blue is typically used for Ancillary Device status indication per ULC S527)</li> </ul>			
4100-9855	Blue				

# LED/Switch Modules, HOA (Hand-Off-Auto) with Green/Red/Green LEDs

(LED/switch controller and label kit is ordered separately)

Model	Operation	Switch Function (Location)	LED Description
	Eight function HOA (On, Off, Auto) Control Module with	On (top)	Green LED
4100-1286	labeled switches; custom label area per module and per	Off (middle)	Red LED
	LED/switch set	Auto (bottom)	Green LED
4100-1295	Eight function HOA (On, Off, Auto) Control Module, same as 4100-1286 except switches are unlabeled		

# **LED/Switch Modules, HOA (Hand-Off-Auto) with Green/Red/White LEDs for IBC Applications** (LED/switch controller and label kit is ordered separately)

Model	Operation	Switch Function (Location)	LED Description
	Eight function HOA (On, Off, Auto) Control Module with	On (top)	Green LED
	labeled switches; LED colors meet International Building	Off (middle)	Red LED
	Code (IBC) requirements; custom label area per module and per LED/switch set	Auto (bottom)	White LED
4100-1299	Eight function HOA (On, Off, Auto) Control Module, same as 4100-1275 except switches are unlabeled		

# LED/Switch Modules, HOA (Hand-Off-Auto) with Green/Yellow/Green LEDs

(LED/switch controller and label kit is ordered separately)

Model	Operation	Switch Function (Location)	LED Description	
	Eight function HOA (On, Off, Auto) Control Module with	On (top)	Green LED	
4100-1302**	labeled switches; for applications requiring no red LEDs;	Off (middle)	Yellow LED	
	custom label area per module and per LED/switch set	Auto (bottom)	Green LED	
4100-1301**	100-1301** Eight function HOA (On, Off, Auto) Control Module, same as 4100-1302 except switches are unlabeled			
** UL, ULC, and CSFM listed only.				

Continued on next page

# LED/Switch Module Product Selection (Continued)

#### **LED/Switch Controller Modules and Accessories**

Model	Description		
4100-1288	64 LED/64 Switch Controller Module with mounting plate; controls up to 64 LEDs and interfaces to up to 64 switches; mounts behind the LED/switch modules and has provisions for one 4100-1289 Controller Module  NOTE: LED/switch controllers and their connected modules		
4100-1289	64 LED/64 Switch Controller Module <b>without</b> mounting plate; moun space of 4100-1288; controls an additional 64 LEDs and 64 switche		must be in the same bay.
4100-0636	Harness Kit, Power and Communications  One of each is required per 4100-1288 that is		
4100-0641	Harness Kit, 26 Position Flex Cable, 14-1/2" (368 mm) long located in the same bay as two Flex-35/50 amplifiers and an SPS		
4100-1290	24 Point I/O Module for external connections, select each point as either input or output; 2" (51 mm) wide, 1 Slot		
4100-1294	LED/Switch Module Slide-in Labels, required when LED/switch or LED only modules are present; order one per cabinet		
4100-1279	Single blank 2" display cover; order as required (8 fill a bay front); two maximum in a row between LED/switch modules		

# Panel Mounted Printer (refer to pages 6 and 7 for printer details)

Model	Description
4100-1293	Panel Mount Thermal Printhead Printer, supplied with one roll of paper
4190-9803	Replacement Paper for 4100-1293 Printer, one roll

# **LED/ Switch Modules and Controllers Specifications**

(For additional LED/Switch Module information, refer to Installation Instructions 574-843)

# 64 LED/64 Switch Controller Modules (4100-1288 and 4100-1289)

Input Voltage	19 to 33 VDC, from control panel	
Current, No LEDs On	20 mA @ 24 VDC	
Current, All 64 LEDs On	210 mA @ 24 VDC (approx. 3 mA/LED)	
Mounting Reference	Bracket of 4100-1288 attaches to the back of the LED/switch modules	
Controllers per Bay	Maximum of two per bay; for control of LED/switch modules within that bay only	
Bay Location Reference	Slots 1 & 2 or Slots 3 & 4; mounts onto the back of the LED/switch modules	
Clearance Behind Controller Module	Space accepts low profile 4100ES/4100U modules only	

# 24 Point I/O Module (4100-1290)

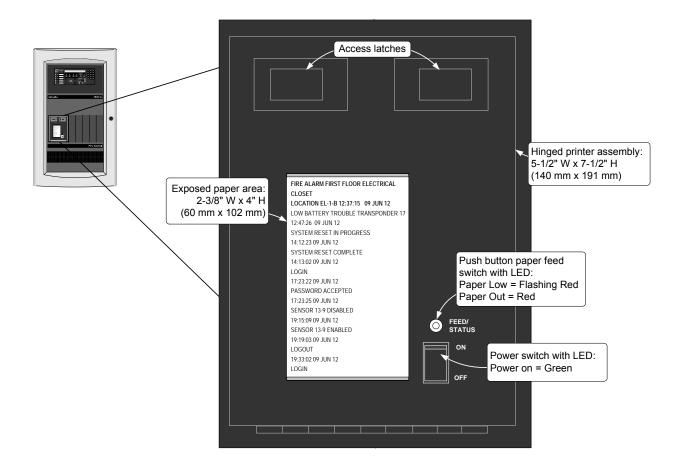
Module Current	Supervisory = 34 mA; Alarm = 75 mA (add output currents separately)
Switch Input Details	Momentary or maintained, 2 or 3 position; max. distance is 2500 ft (762 m) or 65 $\Omega$
Output Current	150 mA @ 24 VDC per point; inrush current is limited for use with incandescent bulbs
Output Details	Diode suppress relay loads at the coil; max. distance is 600 ft (183 m) or 2 $\Omega$

# **General Specifications**

Operating Temperature Range	32° to 120°F (0° to 49° C)
Operating Humidity Range	Up to 93% RH, non-condensing @ 90° F (32° C) maximum

# Additional Data Sheet Reference

Subject	Data Sheet	Subject	Data Sheet
4100ES Basic Panel Modules and Accessories	S4100-0031	Network Display Unit (NDU)	S4100-0036
4100ES Audio/Phone Modules	S4100-0034	Enclosure Reference	S4100-0037
MINIPLEX Transponders	S4100-0035	Remote Annunciators	S4100-0038



# **Printer Specifications**

(For additional printer information, refer to Installation Instructions 579-249)

Electrical & Communications			
Input Voltage		19 to 33 VDC, from control panel	
Current	Standby	125 mA @ 24 VDC	
	Printing	800 mA @ 24 VDC	
Communications		RS-232, 9600 baud, from control panel RS-232 module	
Print Characteristics			
Print Format		Fixed thermal printhead producing black characters	
Characters		11 x 28 dot matrix; alarm information printed in bold	
Paper Format		40 columns; 6 lines per inch; 20 lines visible; paper is wound onto top take-up reel, paper can be manually unwound from take-up reel and rewound using Feed switch	
Paper Speed		1.33 in/sec maximum	
Print Speed		312 cps	
Sound Output		55 dB maximum, with cabinet door open	
Paper (one roll included)			
Type and Size		Thermal; 2.35" wide, 160 ft long (60 mm x 49 m)	
Replacement Paper		4190-9803, 1 roll	
Mounting Specifications			
Bay Location Reference		Requires 3 expansion bay slots, can be located as required	
Clearance Behind Printer		Space accepts low profile 4100ES/4100U modules only	
Environmental Specification	Environmental Specifications		
Operating Temperature Range		32° to 120°F (0° to 49° C)	
Operating Humidity Range		Up to 93% RH, non-condensing @ 90° F (32° C) maximum	

