5Simplex

UL, ULC Listed; FM, CSFM, and MEA (NYC) Approved*

Multi-Application Peripherals

IDNet™ Communicating Devices Model 4090-9002 Relay IAM

Features

Individual Addressable Relay Module (Relay IAM):

- IDNet addressable control for use with Simplex[®] fire alarm control panel models 4100ES, 4100U, 4010ES and 4010
- A single addressable point provides control and status tracking of a Form "C" contact
- Low power latching relay design allows IDNet communications to supply both data and module power

Compact, sealed construction:

- Enclosed design minimizes dust infiltration
- Mounts in standard 4" (102 mm) square electrical box
- Screw terminals for wiring connections
- Visible LED flashes to indicate communications
- Optional covers are available to allow LED to be viewed after installation

UL listed to Standard 864

Description

IDNet Relay IAMs allow fire alarm control panels to control a remotely located Form "C" contact using IDNet addressable communications for both data and module power. Typical applications would be for switching local power for control functions such as elevator capture, or control of HVAC components, pressurization fans, dampers, etc. Relay status is also communicated requiring only one device address.

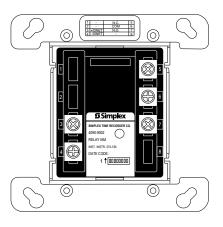
Product Selection

Model	Description
4090-9002	Relay IAM

Optional Trim Plates

Model	Description	
4090-9801	For semi-flush mounted box	Trim plate, galvanized steel, with LED viewing
4090-9802	For surface mounted box	window; includes mounting screws

^{*} This product has been approved by the California State Fire Marshal (CSFM) pursuant to Section 13144.1 of the California Health and Safety Code. See CSFM Listing 7300-0026:223 for allowable values and/or conditions concerning material presented in this document. It is subject to re-examination, revision, and possible cancellation. Accepted for use – City of New York Department of Buildings – MEA35-93E. Additional listings may be applicable; contact your local Simplex product supplier for the latest status. Listings and approvals under Simplex Time Recorder Co. are the property of Tyco Safety Products Wastminster



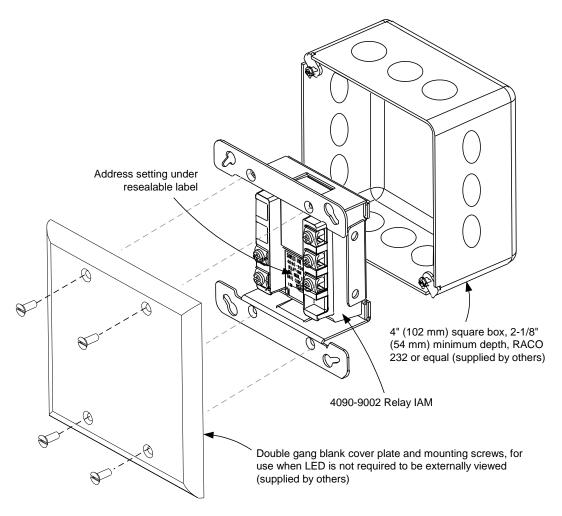
4090 Series IDNet Relay IAM Package (shown approximately 1/2 size)

Specifications

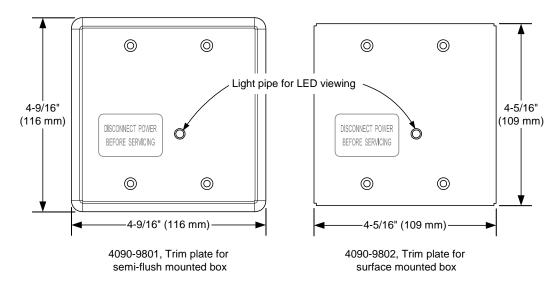
Communications	4100ES, 4100U, 4010ES or 4010 IDNet communications, 1 address per device			
Relay IAM Power	er Supplied by IDNet communications			
Contact Ratings* (not rated for incandescent switching)				
Туре	Form C, SPDT			
Power-Limited	2 A @ 24 VDC, resistive	from listed		
rower-Limited	1 A @ 24 VDC, inductive	supply		
Nonpower-Limited	0.5 A @ 120 VAC, resistive			

* Provide circuit fusing and transient suppression as required per application. DC inductive loads can typically be diode suppressed; 120 VAC loads may require RC networks or varistors, depending on device type. Refer to Installation Instructions 574-184 for additional information.

Wire Connections	Screw terminals for in/out wiring, 18 to 14 AWG wire (0.82 to 2.08 mm ²)	
	Up to 2500 ft (762 m) from control panel	
IDNet Wiring Reference	Up to 10,000 ft (3048 m) total wiring distance (including T-Taps)	
	Compatible with Simplex 2081-9044 Overvoltage Protectors	
Dimensions	4-1/8" H x 4-1/8" W x 1-3/8" D (105 mm x 105 mm x 35 mm)	
Housing Material	Black thermoplastic	
Mounting Plate	Sheet metal, galvanized	
Temperature Range	32° to 120° F (0° to 49° C), intended for indoor operation	
Humidity Range	Up to 93% RH at 100° F (38° C)	



Mounting Reference, Double Gang Blank Cover Plate



Optional Trim Plates for Visible LED

Tyco is a registered trademark of Tyco International Services GmbH and is used under license. Simplex, the Simplex logo, and IDNet are trademarks of Tyco International Ltd. and its affiliates and are used under license.

